

Connecting with friends and family on Facebook

Contents

What is Facebook How to create an account	2	
	2	
How to connect with friends and family	6	
How to keep in touch	6	



What is Facebook

Facebook is a website which allows you to sign-up for free a profile to connect with friends and family online.



How to create an account



tips

Useful tip!

When setting up your account ask someone you **trust** to help you go through the steps.

This could be someone that is part of your circle of support.

Step 1:



First open up your **internet browser** and type in <u>www.facebook.com</u>

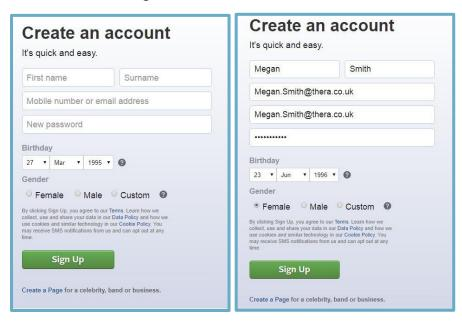
The picture below should be what your computer screen looks like.



Step 2:



Enter your details to create an account. It will ask you to enter your email address again.





tips

Useful Tip!

Use a mixture of **numbers** and **letters** in your **password** to make it **harder** for other people to **guess**.

Keep your password safe and do not tell other people what it is.



sign up

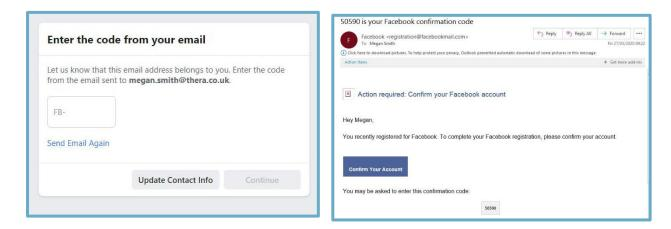
After you have entered all of the details it has asked for, click the **sign up** button.



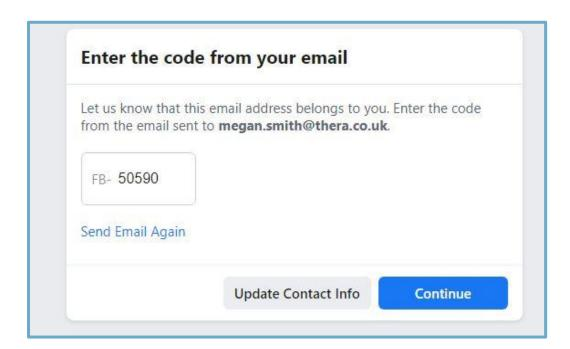
Step 3:



This box then will appear, and you will receive either a **text or an email** with your code, depending on which one you entered.



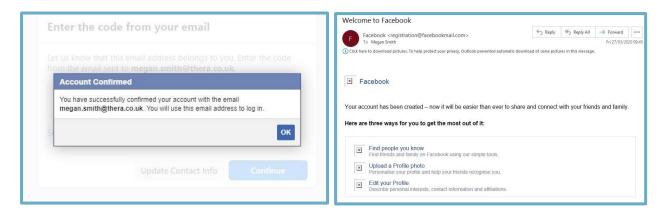
Enter your code in the box and click continue.



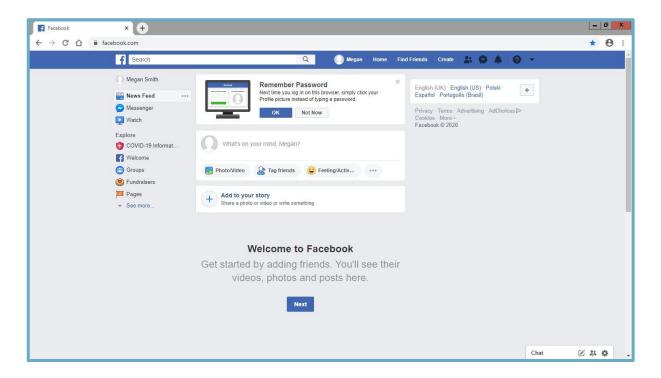


When you enter your code and click continue this box will come up and you will receive an email to say your account has been created.

email



You have now created your Facebook page.





How to connect with friends and family

Step 1:



Type the **person's name** who you want to connect with into the **search bar** and search for the person.



Step 2:



If you know the person and you are **100% sure** that this is **their account**, then click the **'add friend'** button.



?

How to keep in touch

how

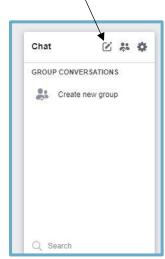
You can **message people** by clicking the **chat**, seen below.

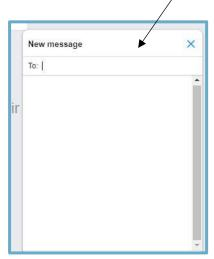






Click this icon to create a **new message**. This tab will then open.



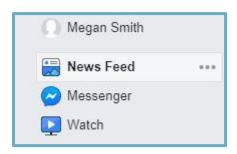


Page **6** of **7**



You can type the **persons name** who you want to **message** and then start typing your message and click send.

You can also see your **messages** by clicking **messenger**.







Another way of keeping in touch is by having a **video call** or **phone call** using Facebook.

